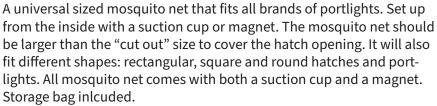
Mosquito net

for large portlights



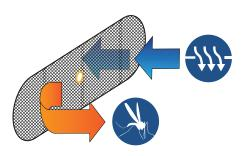




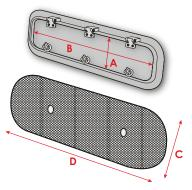
Magnet set up

The new way to fasten a mosquito net portlight. A small metal plate is taped to the hatch with double sided tape. The magnet can easily be placed on the metal plate. Magnet solution is included in every package.

- Pop up = 5 sec. mounting
- Fast mounting with magnet
- Fits all brands of portlights
- Set up from the inside
- Dence net keeps out mosquitoes, sand flies, No-See-Ums, gnats, wasps etc.



Measure



A x B max. 200 x 650 mm (7³/₄" x 25¹/₂") C x D 300 x 700 mm (12" x 27")

Section view



MAGNET SET UP







Boatsystemgroup AB, Traneredsvägen 112, S-426 53 Västra Frölunda, Sweden Tel: +46 31 69 03 80, Fax: +46 31 69 00 97, info@batsystem.com



MOSQUITO NET / BUG SCREEN FOR HATCHES







HATCHES - REGULAR

Cut out size < 520 x 520 mm (20" x 20") Product size 600 x 600 mm (24" x 24")

HATCHES - LARGE

Cut out size < 720 x 720 mm (28" x 28") Product size 800 x 800 mm (31" x 31")

HATCHES - SMALL

Cut out size < 300 x 300 mm (12" x 12") Product size 350 x 350 mm (14" x 14")

PORTLIGHTS













PORTLIGHTS - SMALL

Cut out size < 180 x 430 mm (7" x 17") Product size 230 x 490 mm (10" x 19")

PORTLIGHTS - LARGE

Cut out size < 200 x 650 mm (73/4" x 251/2") Product size 300 x 700 mm (12" x 27")

COMPANIONWAY

Opening < 850 x 1750 mm (33" x 69") Product size 900 x 1800 mm (35" x 71")

THROW-OVER NET FOR HATCHES









HATCHES - LARGE Product size 720 x 720 mm (28" x 28")

HATCHES - SMALL Product size 360 x 360 mm (14" x 14")







www.boatsystemgroup.com