

Technical Parameters

	Input and Output	
	Output signal	RF(2.4GHz)
	Working voltage	3 VDC (CR 2032)
	Working current	<5mA
E.	Standby current	<10µA
	Standby time	1 year
	Remote distance	30 m

Features

- Rotate knob to change brightness, support long press or twice click operation.
- One BD1210 accept up to 10 BD1210R.
- Each remote can pair with one or more receiver
- CR2032 battery powered.

FC C CE ROHS emc RED

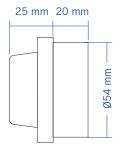


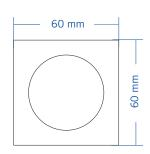
Step-less dimming, Wireless remote control, Auto-transmitting, Synchronize/Push Dim

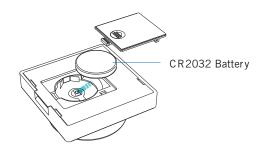
Sa fety a nd EMC	
EMC standard (EMC)	EN301 489,EN 62479
Safety standard(LVD)	EN60950
Radio Equipment(RED)	EN300 328
Certification	CE,EMC,LVD,RED

Environment	Environment		
Operation temperature	-30°C ~ +55°C		
IP rating	IP20		









Remote Control BD1210R

Pair:

Short press Pair key on BD1210, immediately press on/off key on rotor remote BD1210R or zone key on the remote control BD1210R8.

Delete:

Press and hold pair key for 5s to delete all pairing, The light blinks 5 times means all paired remotes were deleted.

Control:

- Short press: Turn on or off light
- Long press: Press and holt do step-less dimming. With every other long press, the light level goes to the opposite direction.
- Turn: Turn clockwise to dimm up, turn anticlockwise to dimm down

